

La Trobe Australian Credit Fund – 12 Month Term Account

This report has been prepared for financial advisers and wholesale clients only



Outstanding

June 2024

INTRODUCTION

Key Principles

SQM Research considers (but is not restricted to) the following key review elements within its assessment:

- 1. Business profile product strategies and future direction
- 2. Marketing strategies and capabilities, market access
- 3. Executive Management / Oversight of the investment management firm
- 4. Corporate Governance / fund compliance / risk management
- 5. Investment team and investment process
- 6. Fund performance, investment style, market conditions, investment market outlook
- 7. Recent material portfolio changes
- 8. Investment liquidity
- 9. Investment risks
- 10. Fund/Trust fees and expenses

Currency of Reports

This Research Report is current as at the date on the report until it is replaced, updated or withdrawn. SQM Research reports are generally valid for a term of approximately 12 months but may be replaced, withdrawn or changed at any time as judged appropriate by SQM Research.

Star Rating*

Investment products are awarded a star rating out of a possible five stars and placed on the following website: www.sqmresearch.com.au

Licensed Investment Adviser

SQM Research is licensed as an Australian Financial Services Licensee, Licence No. 421913, pursuant to section 913B of the Corporations Act 2001. The licence authorises SQM Research to carry on a financial services business to provide general financial product advice only.

Privacy Policy

SQM Research collects only a limited amount of personal information from its clients. Our privacy policy can be viewed at **www.sqmresearch.com.au**. This will enable you to understand your rights, our obligations and what SQM Research does with any information it collects about you.

Fees charged for Report

SQM Research has received a fee from the fund manager for this report and rating.

General Financial Product Advice

This advice will not take into account you, or your clients, objectives, financial situation or needs and will not be provided in respect of any other financial products. Accordingly, it is up to you and your clients to consider whether specific financial products are suitable for your objectives, financial situations or needs.

Report Date: 18 June 2024

Star Rating*	Description	Definition	
4½ stars and	Outstanding	Highly suitable for inclusion on APLs	
above		SQM Research believes the Fund has considerable potential to outperform over the medium-to-long term. Past returns have typically been quite strong. Product disclosure statement (PDS) compliance processes are of a high-calibre. There are no corporate governance concerns. Management is extremely experienced, highly skilled and has access to significant resources.	High Investmen grade
4¼ stars	Superior	Suitable for inclusion on most APLs	
		SQM Research considers the Fund has substantial potential to outperform over the medium-to-long term. Past returns have tended to be strong. PDS compliance processes are high-quality. There are no material corporate governance concerns. Management is of a very high calibre.	High Investmen grade
4 stars	Superior	Suitable for inclusion on most APLs	
		In SQM Research's view, the Fund has an appreciable potential to outperform over the medium-to-long term. Historical performance has tended to be meaningful. PDS compliance processes are strong. There are very little to no corporate governance concerns. Management is of a high calibre.	High Investmen grade
3¾ stars	Favourable	Consider for APL inclusion	
		SQM Research concludes the Fund has a moderate potential to outperform over the medium-to-long term. Past performance has tended to be reasonable. Management is experienced and displays investment-grade quality. There are no corporate governance concerns, or they are of a minor nature.	Approved
3½ stars	Acceptable	Consider for APL inclusion	
		In SQM Research's view, the potential for future outperformance in the medium-to-long term is somewhat uncertain. Historical performance has tended to be modest or patchy. Management is generally experienced and capable. SQM Research has identified weaknesses which need addressing in order to improve confidence in the Manager.	Low Investment grade
3¼ stars	Caution Required	Not suitable for most APLs	
		In SQM Research's opinion, the potential for future outperformance in the medium-to-long term is very uncertain. Historical returns have tended to be disappointing or materially below expectations. PDS compliance processes are potential substandard. There are possible corporate governance concerns. Management quality is not of investment-grade standard.	Unapproved
3 stars	Strong Caution	Not suitable for most APLs	
	Required	In SQM Research's opinion, the potential for future outperformance in the medium-to-long term is unlikely. Historical performance has tended to be unacceptable. There may be some material corporate governance concerns, SQM Research has a number of concerns regarding management.	Unapproved
Below 3 stars	Avoid or redeem	Not suitable for most APL inclusion	Unapproved
Event-driven Ro	ating	Definition	
Hold		Rating is suspended until SQM Research receives further information. A rating is typically put on hold for a to four weeks.	period of two da
Withdrawn		Rating no longer applies. Significant issues have arisen since the last report date. Investors should consider ave units in the fund.	piding or redeemii

* The definitions in the table above are not all encompassing and not all individual items mentioned will necessarily be relevant to the rated Fund. Users should read the current rating report for a comprehensive assessment.

CONTENTS

Summary	2
Fund Summary	3
SQM Research's Review & Key Observations	3
Strengths	5
Weaknesses	5
Other Considerations	5
Key Changes Since the Last Review	6
Investment Process & Portfolio Construction	7
Investment Process Diagram	7
Process Description	7
Corporate Governance / Business Strategy	13
Key Counterparties	13
Parent Company / Fund Manager	13
Responsible Entity	13
Management Risk	14
Funds under Management (FUM)	14
Management & People	15
Investment Team	15
Meeting Schedule	16
Remuneration and Incentives	17
Management & People	17
Management Fee	18
Performance Fee	18
Quantitative Analysis	19
Quantitative Insight	19
Risk Constraints and Limits	21
Glossary	22



SQM Rating

Outstanding. Highly suitable for inclusion on APLs.

Fund Description	
Fund Name	La Trobe Australian Credit Fund - 12 Month Term Account
APIR code	LTC0002AU
Asset Class	Mortgage Trust (Pooled) / Fixed Interest
Management and Service Providers	
Fund Manager	La Trobe Financial Services Pty Limited
Responsible Entity	La Trobe Financial Asset Management Limited
Fund Information	
Fund Inception Date	01-Oct-02
Fund Size	\$8,141.5m (Apr-24)
Return Objective (per PDS)	Exceed benchmark with stable and predictable returns
Internal Return Objective	As above
Risk Level (per PDS)	Low - Medium
Internal Risk Objective	As above
Benchmark	Bloomberg AusBond Bank Bill Index + 1.5%
Number of stocks/positions	Varies. Approx. 9,100 at Apr-24
Fund Leverage	Nil
Portfolio Turnover	Not applicable
Top 10 Holdings Weight	2.6%
Investor Information	
Management Fee	1.80%
TCR (Total Cost Ratio)	1.96%
Buy Spread	Nil
Sell Spread	Nil
Performance Fee Rate	Nil
Minimum Application	\$10
Redemption Policy*	After the initial 12-month period, 30 days written notice is required prior to the maturity date. Arrangements differ for investment via a platform. Refer to the PDS for details.
Distribution Frequency	Monthly
Investment Horizon	12 months
Currency Hedging Policy	Not applicable

* The liquidity of loans held by the Fund varies greatly. Many are residential loans with terms of up to 30 years, and many have much shorter terms. SQM Research observes that La Trobe has established liquidity arrangements for investors in the Fund with the liquidity of Fund assets in mind. The conditions under which an investor can make withdrawals from the Fund differ depending on whether the investment is made directly or through an investment platform. Please see the Liquidity section below and the PDS for further details



Fund Summary

Description

The La Trobe Australian Credit Fund – 12 Month Term Account (the "Fund") is an open-ended unlisted Mortgage Fund.

The La Trobe Australian Credit Fund offers investments in **seven** structured Investment Accounts, with exposure almost entirely to loans secured by registered firstranking mortgages over real property in Australia. In this report, SQM Research reviews one of the seven, the La Trobe Australian Credit Fund – 12 Month Term Account (the Fund). **All key Fund statistics in this report refer to the '12 Month Term Account'**.

The Fund's investment objective is to provide investors with regular income streams coupled with low-tomedium levels of risk while aiming to outperform the **Bloomberg AusBond Bank Bill Index by 1.50%**. The objective is to be fully invested in an appropriately diversified portfolio of mortgages offering investors an attractive rate of return.

The Fund is a **pooled mortgage scheme** for investors seeking exposure to mortgage loans. All underlying loans in the Fund are registered **first mortgages** spread across the major property sectors, including residential commercial, vacant land, industrial, and development finance.

Unlike traditional mortgage trusts, investors with an interest in the Fund hold their interest as 'tenants in common'. Instead of a unitised structure, an investor's interest is simply recorded as a dollar amount and not as units at a par value of \$1.00. The investment term of the Fund is set at **12 months**.

Loans held by the Fund are for various terms, with most (as of April 2024) exceeding five years to maturity. More than 80% had been advanced in the two years prior. While most loans, by number, are principal and interest most of the portfolio by value is interest-only. A majority of loans are assessed on an **alternative income verification** (AIV) basis. La Trobe believes it can deliver superior returns due to a constant flow of mortgages through the larger La Trobe Financial Services Group operations, its diverse range of mortgage origination sources and its disciplined approach to the underwriting of loans.

Fund Rating

The Fund has achieved the following rating:

Star Rating	Description	Definition	Investment Grading
4.50	Outstanding	Highly suitable for	High Investment
stars		inclusion on APLs	Grade

Previous Rating: 4.50 stars (Issued April 2023)

SQM Research's Review & Key Observations

About the Manager

La Trobe Financial Services Pty Limited is a wholly-owned subsidiary of La Trobe Financial Pty Ltd (collectively "La Trobe Financial Group", "La Trobe", the "Group", the "Manager"). La Trobe was founded in 1952 and has since focused on asset management, specialising in mortgage credit. La Trobe was acquired in 2022 by global alternative asset manager Brookfield. SQM Research notes that there has been no material change to La Trobe's business due to this change in ownership.

La Trobe manages over \$19 billion in assets under management (AUM) and employs more than 540 staff members spread across its head office in Melbourne and offices in Sydney. Around half of La Trobe's total funding needs are met by the La Trobe Australian Credit Fund, with the rest provided by institutional investors via warehouse mandates and a residential mortgagebacked securities (RMBS) program. Approximately 50% of funds in the La Trobe Australian Credit Fund as a whole are sourced directly from retail investors, with the remaining 50% coming through financial advisers (including via investment platforms).

La Trobe recently established the La Trobe Global Asset Management (LGAM) strategy which aims to introduce unique investment products to Australian investors. Its first offering, the La Trobe US Private Credit Fund, was launched in December 2023.

Investment Team

La Trobe has a governance and management committee structure comprised of senior officers and executives who oversee all of the Group's operations. This structure has been operating for more than 30 years, creating benefits identified by La Trobe that include a strong governance framework and embedded succession plan for each business unit within the Group. The structure has five committees plus three sub-committees.



Among La Trobe's key executives are Chief Executive Officer (CEO) Chris Andrews and Chief Investment Officer (CIO) Chris Paton, who have been with La Trobe for 18 and 8 years, respectively.

The investment processes employed by the Manager are designed to encourage team-based decisionmaking, effectively reducing the reliance on any one key individual. *Considering the investment/lending process and the size of the team, SQM Research is of the opinion that key person risk is 'low'*. While there has been some turnover among senior employees in recent years, SQM Research believes this is at normal levels and of no concern.

1. Investment Philosophy and Process

Investable Universe

The Fund invests entirely in loans secured by first mortgages, with the exception of small cash and term deposit holdings held to meet cash requirements. Fund loans are to individuals and corporates for property in all major sectors, including residential, commercial, vacant land, industrial, development finance and rural property. The loan-to-valuation ratio (LVR) for Fund loans is capped at 75%.

Philosophy / Process / Style

The Fund aims to provide consistent performance across a range of market conditions by ensuring that the Fund's mortgage portfolio is diversified across several elements, including sector, interest type, geographic location, and size.

Around 98% of loan applications come through independent mortgage originators and finance brokers. La Trobe's loan approval processes are governed by its Credit Risk Policy. Key steps in loan assessment include verifying all documentation, considering serviceability, character, and credit issues, and valuing the security property. A majority of loans are assessed on an AIV basis.

All loans are approved in-house by the credit teams on a minimum 'dual sign-off' basis. Loans will generally be granted for personal or investment purposes, including the purchase or construction of a residential property or unit for owner-occupancy or rental investment; purchase or construction of select industrial, rural and commercial properties; purchase of land; alteration or extension of dwelling or unit; and refinancing, including equity release.

2. Performance & Risk

Return Objective

The return objective stated in the PDS is: the Fund aims "to provide Investors with a reasonably stable and predictable income (and) to outperform (the Bloomberg AusBond Bank Bill Index) by 1.50% across the economic cycle."

The Fund's benchmark, as stated in the PDS, is the **Bloomberg AusBond Bank Bill Index plus 1.50%**.

Fund Excess Returns %: Half-yearly (net of fees)



Length of Track Record

The Fund has a history of 22 years. Observations and analysis of returns will have substantial statistical meaning as a result of the sample size of observations.

Risk Objective

The Fund's PDS states that the indicative risk level of the Fund is "Low to Medium".

As a general comment on the sector, the true overall risk level in mortgage funds is determined by a range of risks, including (but not limited to) default/capital loss, liquidity, concentration, and interest rate risk. Advisers/ Investors should read the PDS's 'Investment Risks' section to understand those risks.

SQM Research holds the view that the low volatility of returns often displayed by mortgage funds should not be interpreted as implying that these funds have a low level of risk. Low volatility of returns (in this sector) is an artificial construct caused by an absence of frequent mark-to-market valuation of a mortgage fund's assets and the accrual nature of these products.

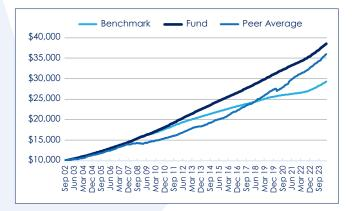
Therefore, fund metrics such as volatility, tracking error, information ratio, and Sharpe ratio add little statistical value (within the mortgage funds sector).



Fund Performance to 30 April 2024 (%)	p.a.)						
Total Return	1-Month	3-Month	6-Month	1-Year	3-Year	5-Year	Inception
Fund	0.56	1.68	3.36	6.57	5.31	5.12	6.45
Benchmark	0.48	1.44	2.93	5.80	3.72	3.07	5.10
Peer Average	0.42	1.90	4.45	7.68	6.60	5.64	5.23
Alpha	0.09	0.24	0.43	0.77	1.58	2.05	1.35

With dividends reinvested. Returns beyond one year are annualised. Return history starts Oct-2002 Benchmark: Bloomberg AusBond Bank Bill Index + 1.5%

Growth of \$10,000



Strengths

- La Trobe Financial Group has built up a strong network, and a niche market in the mortgage industry since 1952, particularly the lite-documentation (AIV) sector since 1990. The Group now has AUM of over **\$19 billion**. It is amongst the largest players in this sector and one of the largest in the non-bank residential property lending space.
- The Fund is run by very knowledgeable and experienced staff, with access to various resources in the Real Estate Credit and Asset Management teams. The Group has over **540** staff members.
- The Fund is well diversified across geographical regions (states) and a very large number of borrowers.
- Arrears are managed effectively by working with the borrower and taking the required steps to bring them back in line with the payment schedule.
- AUM growth has been very strong.
- The Fund's (total) returns have been solid.

Weaknesses

- The Fund is primarily involved in AIV documentation loans, which can be negatively perceived regarding the quality of a borrower. However, the Fund's experience, track record and stringent criteria for such AIV borrowers since 1990, mitigate this risk.
- The Responsible Entity Board of Directors (La Trobe Financial Asset Management Limited) has no independent directors. However, the Compliance Committee is majority independent.

Other Considerations

- The Fund is a pooled mortgage scheme.
- Some of the **key portfolio metrics** as of **30 Apr. 2024** are:
 - Weighted average LVR is about 63%
 - Loan maturity: about 39% of the book has 3 years or less to maturity
 - Interest rate type split is 81% variable and 19% fixed
 - Non-performing loans > 30 days in arrears are at 3.2% of the book or \$263m (223 loans)
 - The residential sub-sector represents a large part of the book, at about 57%
 - AIV/Low-doc loans are about 66% of the book (30 April 2024)
- Withdrawal conditions differ for direct investors and investment via a platform. Direct investors must invest for a minimum period of 12 months. If they wish to withdraw their funds prior to the completion of the investment term, a fee may apply. Investors who invest via a platform do not become an investor in the Fund directly, with the investment platform generally having the rights as an investor.



Investment platforms are accordingly afforded monthly access for up to 2% of the investment platform's total investments. Withdrawals exceeding 2% of a platform investor's total investments may be processed at the sole discretion of La Trobe. See the Liquidity section below and the PDS for more details.

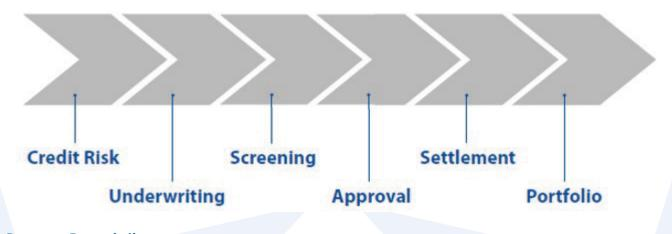
• The mortgage funds sector is dependent on certain key macroeconomic variables like economic growth, unemployment, and interest rates. Any significant deterioration in these variables can impact the property market and the borrower's ability to repay a loan.

Key Changes Since the Last Review

 No changes to the investment process since the previous review



Investment Process Diagram



Process Description

Investment Process Research **Research and Idea Generation** and Portfolio La Trobe conducts regular research into topics such as the economy, the real estate sector, Construction and the mortgage lending industry. It especially monitors economic factors relevant to its Process business including the level of housing formation and debt demand, projections for official interest rates, and unemployment and other labour force statistics. This research helps La Trobe to adjust limits around loan and portfolio parameters such as maximum LVRs, geographic and sector exposure limits and loan size. La Trobe also closely monitors the regulatory landscape, aiming to respond quickly to restrictions imposed on banks by the Australian Prudential Regulation Authority (APRA), the national banking regulator. These restrictions have led to new business opportunities for nonbank lenders, as has growing consumer awareness and acceptance of mortgage lending

Loan Origination

Around 98% of loan applications come through independent mortgage originators and finance brokers, a channel La Trobe has been utilising since its establishment. It works with Australia's largest finance brokers, including AFG, Plan Australia, Fast, Connective, Lendi Group, Mortgage Choice and Smartline, and currently has around 3,800 active finance broker referral sources.

alternatives. La Trobe continues to invest in these opportunities where appropriate.

La Trobe Financial Group actively monitors the performance of its finance brokers. All must be appropriately licensed and must hold membership accreditation with one of the key industry bodies, the FBAA (Finance Brokers Association of Australia), MFAA (Mortgage & Finance Association of Australia) or CAFBA (Commercial and Asset Finance Brokers Association of Australia). While finance brokers do not approve loans, new brokers and their representatives must undertake an accreditation process to determine their understanding of La Trobe's credit policies and procedures.



Research and Portfolio Construction Process

...continued

Loan Approval

La Trobe's loan approval processes are governed by its Credit Risk Policy, which is overseen by the Manager's Origination and Credit Committee (OCC). All loan applications are assessed by a credit analyst in the relevant credit team following a uniform approach. The Manager describes this as a 'full deep dive' assessment. It covers a broad range of metrics, encompassing, among other things, the 'five Cs of credit' (character, capital, conditions, capacity and collateral), and includes the following key steps. Verification of all documentation and information relied on in the loan approval process. This may encompass employer searches, employment verification calls and website checks. Assessment of serviceability, character, and credit issues in accordance with the relevant product assessment and approval policy. This typically involves a credit check of the borrower using an Equifax credit report. A valuation of the security property requested from a La Trobe Financial Panel Valuer.

A majority of loans are assessed on an AIV basis. This allows borrowers to provide alternative income verification, principally accountant certificates and six-month trading statements, which is acceptable under responsible lending guidelines issued by ASIC (the national credit regulator). Loans based on self-verification alone are outside the Fund's investment mandate.

All loans are approved in-house by the credit teams on a minimum 'dual sign-off' basis. This applies the Delegated Lending Authority (DLA) Matrix La Trobe maintains. This matrix reflects the Approval Sign-off limits allocated to each credit analyst depending on their loan approval experience.

Final approval commences with the assessing credit analyst certifying that the loan has been assessed and complies with the "loan acceptance" policies. All loans must be recommended by one credit analyst and signed off by at least one approval officer in accordance with La Trobe's DLA Matrix. The OCC's Large Loan Subcommittee reviews large loans that do not fit within La Trobe's mainstream lending limits. These loans are assessed and priced on a case-by-case basis.

Valuation Standards

La Trobe has extensive policies governing the valuation of property offered as security for a loan, covering areas such as how and by whom a valuation should be conducted, and in what circumstances it is required.

La Trobe has outsourced management of valuations for residential properties to ValEx, a CoreLogic company. It provides valuation management and compliance services, which include maintaining La Trobe's selected valuer panel. Most commercial valuations are similarly outsourced to Valocity, a commercial property valuation platform. Larger commercial valuations are generally managed in-house.

All valuations must conform to La Trobe's Standing Instructions. To ensure compliance with these instructions, all valuation reports must be completed using the Standard Ordering Form. Valuations must also be no more than three months old at the time of settlement.



Research and Portfolio Construction Process

...continued

Loans can only be advanced where the security property has been valued by a member of La Trobe's Panel of Valuers. Membership of this panel is restricted to those that meet La Trobe's requirements which include that they:

- Be a professional person currently registered with the Australian Property Institute from a widely recognised valuation firm
- Have specialised in their chosen field for at least five years
- Have academic qualifications relevant to the nature of the valuation work to be undertaken
- Either be or have access to directors and principals of the firm
- Be included on the panel of other major lenders

Loan Selection and Portfolio Construction

La Trobe will generally grant loans for owner-occupied or investment purposes secured over real property to enable the following activities and loan purposes:

- the purchase of an existing property or unit, or construction of new, for owner-occupancy or rental investment;
- the purchase of land;
- the alteration or extension of an existing owner-occupied or investment dwelling or unit;
- the purchase or construction of select industrial, rural and commercial properties;
- refinance of existing mortgages with other financiers, including equity release;
- business or investment; and
- equity release.

La Trobe considers the structure and nature of the Fund's loan portfolio when setting loan priorities. Its focus is constructing a balanced blend of investment-grade residential and selected commercial loans to diversify portfolio risks across several favourable demographic and geographic sectors.

At the end of April 2024 residential loans made up 57% (by value) of the portfolio, commercial 16%, industrial 10% and development finance loans 13%. NSW was the destination for 45% (by value) of loans, Victoria 35% and Queensland 15%.



Research and Portfolio Construction Process

...continued

Risk Management

Management of risk is a key objective across all aspects of La Trobe's lending practices. Limits and constraints imposed at the individual loan and portfolio levels are additional elements of La Trobe's efforts to control risk in the Fund. These include the following.

Maximum LVRs

LVR limits for asset classes generally range from 50% to 75%. Limits are specified below:

- Residential 75%
- Commercial- 70%
- Industrial 70%
- Rural 55%
- Development finance 70%
- Vacant land 50%

The Fund's weighted average LVR was 63% at the end of April 2024.

Exposures

The Fund applies several constraints to minimise its risk exposure. They include:

- Maximum investment per loan 2.50% of AUM
- Maximum loan period up to 40 years (generally for residential loans)
- Maximum exposure to residential loans 80%
- Maximum exposure to vacant land 10%
- Maximum exposure to commercial 40%
- Maximum exposure to industrial 30%
- Maximum exposure to rural 15%
- Maximum exposure to construction and development 15%

80% of loans are currently on variable interest rates. Where rates are fixed, this is only for short terms. In addition, all loans must be secured by a first registered mortgage and not be to a related party.

Arrears Management

La Trobe has detailed, proactive, and well-resourced processes for identifying and managing loans in arrears. It has around 50 people in its Mortgage Help team, which is responsible for delinquent loan management and takes what it labels a 'Firm, Friendly and Fair' approach. Mortgage Help operates independently from the loan origination department, keeping credit staff separate from efforts to rehabilitate problem loans.



Research and Portfolio Construction Process

...continued

The longer a loan remains delinquent, the more people become involved in trying to resolve the situation. When a loan initially becomes delinquent it is assigned to a Mortgage Help Case Officer, who will manage the account, including through regular contact with the borrowers and guarantors. If the situation remains unresolved after 60 days, more forceful steps are taken, including issuing default notices and possibly commencing legal action. These steps are coordinated by either Mortgage Help's Legal Action or Special Servicing teams, who engage external solicitors or advisory firms as required. If La Trobe takes possession of a security property, perhaps after a further 90 days, Mortgage Help's MIP and Loss Recovery team or Special Servicing team will coordinate the property's marketing and sale. They will also take action to recover any shortfall where this is considered feasible. As of April 2024, 2.2% of Fund loans (by value) were past due by at least 90 days.

La Trobe has a provisioning policy that establishes some cover for potential and actual losses on delinquent loans. Provisions are raised based on credit losses expected on individual loans and only deducted from the accounts of Fund investors, if applicable, at redemption. A key objective of the policy is to equitably distribute capital losses among all relevant investors. La Trobe also allocates a portion of any return on Fund assets above investor returns and its management fee to an Investor Reserve. This Reserve may be used, at La Trobe's discretion, for reasons including covering capital losses incurred on individual assets and to fund loss recovery action in respect of individual assets. The Investor Reserve at December 2023 was equivalent to 0.31% of total Fund assets. La Trobe notes that Fund investors have never incurred a loss of capital.

Material Risks

Advisers and Investors should refer to the Investment Risks section of the PDS.

Material risks which are associated with the Fund include:

Credit risk: the risk that borrowers may not meet their obligations in full.

Documentation risk: the risk that a deficiency in documentation could, in certain circumstances, adversely affect both the return on an investment and the recovery of the investment.

Concentration risk: the risk that the portfolio may lack diversification of assets.

Regulatory risk: the risk that the value of some investments may be adversely affected by changes in government policies, regulations or taxation laws.

Economic risk: the risk that a downturn in general economic conditions either inside or outside Australia may adversely affect investments.

Others include investment manager risk, security valuation risk, and general market risk. Risks other than those mentioned in this section (or the PDS) may also have a material adverse impact on Fund performance or value.



Research and Portfolio Construction Process

...continued

Portfolio Characteristics

Portfolio Biases

All loans must be secured by a first mortgage over real property.

Portfolio Turnover

Not applicable.

Liquidity

The terms of loans held by the Fund vary greatly. Many are residential loans with terms of up to 30 years, and many have much shorter terms. As of April 2024 more than half of all Fund loans had more than five years to maturity, and more than one-quarter were due to mature within 12 months. In normal markets, a significant portion of loans could be expected to be repaid prior to maturity, including because the property is sold, or the loan is refinanced.

La Trobe has established liquidity arrangements for investors in the Fund with the liquidity of Fund assets in mind. It refers to the illiquidity of Fund assets in the PDS, as follows: "A key objective of the Fund is to invest in loans that are secured by real mortgages, which are, by their very nature, long-term investments. This may in some circumstances potentially impact the ability of the Fund to pay withdrawal requests within the time frames provided for in the Constitution and disclosed in this PDS."

The conditions under which an investor can make withdrawals from the Fund differ depending on whether the investment is made directly or through an investment platform or super fund ("platform"). Direct investors can only redeem after an initial 12-month term. Withdrawal requests must be submitted on the required form, at least 30 days before the maturity date, otherwise the investment term will be renewed for another 12 months. Other limited possibilities for redemption exist, but in most instances these too are only available after an initial 12-month term and must be communicated to the Manager in advance. Investors should refer to the PDS for details.

Those who invest via platforms face different arrangements. Investors who invest via a platform do not become an investor in the Fund directly, with the investment platform generally having rights as an investor. There is no direct relationship between the Fund and the end investor.

The availability of withdrawals for investment platforms is subject to conditions that differ from those that apply to direct investors. Key among these is that platforms can submit withdrawal requests to La Trobe at any time, and are afforded monthly access for up to 2% of the investment platform's total investments. Requests will be processed once a month, subject to the availability of cash. As noted in the PDS, "withdrawals exceeding 2% of a platform investor's total investments are processed at the sole discretion of La Trobe Financial."

Withdrawal for investment through an investment platform may also be subject to conditions set by the platform. Investors should refer to their platform for information.

SQM Research observes that while investors via a platform are not subject to a 12-month lock-up, they may be disadvantaged compared to direct investors in situations where La Trobe limits monthly withdrawals to 2% of total platform investments for an extended period.

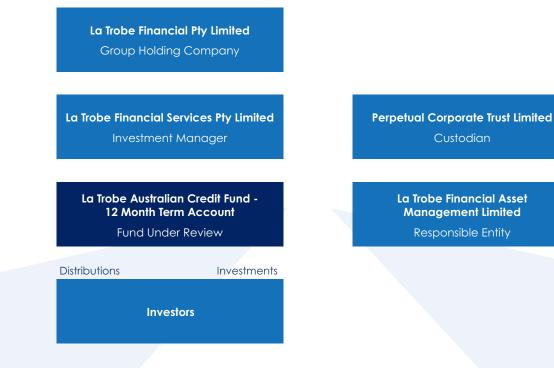
Leverage

This Fund does <u>not</u> employ direct leverage (through borrowing by the Fund) **or** economic leverage (through the use of derivatives).



13

Key Counterparties



Parent Company / Fund Manager

La Trobe Financial Group was founded in 1952 and has since focused on asset management, specialising in mortgage credit. It was acquired in 2022 by global alternative asset manager Brookfield. SQM Research notes that there has been no material change to La Trobe's business due to this change in ownership.

La Trobe manages over \$19 billion in AUM and employs more than 540 staff members, spread across its head office in Melbourne and offices in Sydney. The La Trobe Australian Credit Fund meets around half of La Trobe's total funding needs, with the rest provided by institutional investors via bank warehouse mandates and an RMBS program. Approximately 50% of funds in the La Trobe Australian Credit Fund as a whole are sourced directly from retail investors, with the remaining 50% coming through financial advisers (including via investment platforms).

La Trobe recently established the LGAM strategy which aims to introduce unique investment products to Australian investors. Its first offering, the La Trobe US Private Credit Trust, was launched in December 2023.

La Trobe manages over \$19 billion in assets under management (AUM) and employs more than 540 staff members spread across its head office in Melbourne and offices in Sydney. Around half of La Trobe's total funding needs are met by the La Trobe Australian Credit Fund, with the rest provided by institutional investors via warehouse mandates and a residential mortgagebacked securities (RMBS) program. Approximately 50% of funds in the La Trobe Australian Credit Fund as a whole are sourced directly from retail investors, with the remaining 50% coming through financial advisers (including via investment platforms).

La Trobe recently established the La Trobe Global Asset Management (LGAM) strategy which aims to introduce unique investment products to Australian investors. Its first offering, the La Trobe US Private Credit Fund, was launched in December 2023.

Governance

Responsible Entity

The Board of Directors of the Responsible Entity (La Trobe Financial Asset Management Limited) consists of **4** directors, **none** of whom are independent. SQM Research prefers the inclusion of independent members on the Board of Directors – it is a meaningful way to enhance governance and oversight. Board members have an average of **23** years of industry experience.

The Responsible Entity's **Compliance Committee** is composed of **3** members, **2** of whom are independent.



The Chair **is** independent. SQM Research views independence in a RE oversight body such as the Compliance Committee as a strong and favourable factor in Fund governance. Compliance Committee members have an average of **36** years of industry experience.

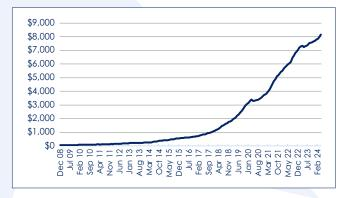
Management Risk

Funds management businesses rely on the operational capabilities of key counterparties. A critical element is the ability of the Responsible Entity to monitor operational performance and to meet the regulatory and statutory responsibilities required. For any investment fund, there is a risk that a weak financial position or management performance deterioration of key counterparties could temporarily or permanently compromise their performance and competency. This can adversely affect financial or regulatory outcomes for the Fund or associated entities.

Based on the materials reviewed, SQM Research believes that the Manager and associated key counterparties are highly qualified to carry out their assigned responsibilities. Management risk is rated as low.

Funds under Management (FUM)

FUM for Fund under Review (\$mill)



Distributions

Distributions occur on a monthly basis, subject to the availability of distributable income. In a scenario where the Fund's realised losses and expenses exceed income in a distribution period, the Fund may elect not to make a distribution during that time.

Distribution Date	Distribution CPU
Aug-23	0.52
Sep-23	0.52
Oct-23	0.52
Nov-23	0.54
Dec-23	0.55
Jan-24	0.55
Feb-24	0.55
Mar-24	0.55
Apr-24	0.56



Name	Responsibility / Position	Location	Years at Firm	Years in Industry	Qualifications
Chris Andrews	Chief Executive Officer	Melbourne	18	27	LLB, B.Comm
Chris Paton	Chief Investment Officer	Melbourne	8	17	LLB (Hons), B.Comm
Cory Bannister	Chief Lending Officer	Melbourne	24	26	Dip. ML, Adv.Dip.Bus. Acc
Martin Barry	Chief Financial Officer	Sydney	10	25	B.Sci (Hons)
Rowan Donohoue	Chief Operating and Risk Officer	Melbourne	14	23	LLB(Hons), B.A.
Richard Anstey	Head of Credit	Melbourne	16	24	LLB, B.Bus
Jacqueline Giuliani	Director of Customer Assistance, Servicing and Operations	Melbourne	3	19	LLB, B.Fin
David Tagg	Director – Head of Product	Sydney	1	30	GradDipAppFin, ADFS
Michael Watson	Director - Head of Distribution	Melbourne	10	21	MBA, B.Bus
Gary Bell	Chief Liquidity Officer	Melbourne	5	33	B.Comm, CA
Sandy Singh	Head of Fund Portfolio Management	Melbourne	12	13	M.Acc, CPA
Catherine Donatiello	Head of Product Support	Sydney	1	25	B.Comm, CA
Michelle Dai	Head of Group Portfolio Management	Melbourne	8	8	M.Acc, B.A., CA
Paul Brown	Treasurer	Melbourne	4	23	B.Comm, B.Acc, CA
Amy Hallihan	Head of Fund Operations	Melbourne	1	24	B.Comm, B.Sc, GCCM

Investment Team

La Trobe has a governance and management committee structure comprised of senior officers and executives who oversee all of the Group's operations. This structure has been operating for more than 30 years, creating benefits identified by La Trobe that include a strong governance framework and embedded succession plan for each business unit within the Group. The structure has five committees.

- 1. Executive Committee
- 2. Origination & Credit Committee
- 3. Asset & Liability Committee
- 4. Audit & Risk Committee
- 5. IT & Data Committee

Each committee meets at least quarterly with additional meetings called as required. There is also a Large Loan Sub-Committee (as required) and Special Servicing Sub-Committee (monthly).

Among La Trobe's key executives are CEO Chris Andrews and CIO Chris Paton. Chris Andrews became CEO two years ago following the departure of longtime CEO Greg O'Neill, who retired after Brookfield acquired his 20% stake in the business. Chris Andrews has spent 17 years with La Trobe, including 13 years as CIO. Chris Paton became CIO when Chris Andrews was promoted, having held several senior roles since joining the business in 2017, including General Counsel. Before joining La Trobe, he spent 10 years in the legal profession, specialising in banking and finance.

The investment processes employed by the Manager are designed to encourage team-based decisionmaking, effectively reducing the reliance on any one key individual. *Considering the investment/lending process and the size of the team,* **SQM Research is of the** *opinion that key person risk is 'low'*. While there has been some turnover among senior employees in recent years, SQM Research believes this is normal for an organisation of La Trobe's size and is of no concern.



Meeting Schedule

The table below shows regular meetings that form an essential part of the overall process.

Meeting	Agenda	Frequency	Participants
Executive Committee	Corporate strategy and direction, budgets and forecasts, capital management. Human resources and succession planning.	Monthly	CEO; Chief Officers including Operating and Risk, Financial, Lending, Investment and Liquidity; + others (15 total)
Origination & Credit Committee	Lending products and credit risk parameter setting, ensuring proficiency of distribution channels, reviewing impairment reporting, and setting policies for valuations, lending and collections management.	Quarterly	Chief Officers including Lending, and Operating and Risk; Heads of Credit, and Fund Portfolio Management; Treasurer; Director of Customer Assistance + others (11 total)
Asset & Liability Committee	Group funding, product pricing, interest rate management, liquidity management, pricing and market risk and monitoring portfolio concentrations and facility covenants.	Monthly	CEO, Chief Officers including Financial, Lending, Investment and Liquidity + others (12 total)
Audit & Risk Committee	Managing group risk, maintaining AFSL and ACL licensing, and Group compliance plans. Setting the internal audit program, reviewing the engagement of external auditors, and ensuring the training of staff to the required standard.	Quarterly	Chief Officers including Operating and Risk; Heads of Credit, Operations, Internal Audit, and Cyber Risk and Security; Chief Legal Counsel; Director of Customer Assistance + others (13 total)
IT & Data Committee	Managing the Group's IT and data strategy. Overseeing the delivery of automation and IT improvement projects across the business.	Quarterly	CEO, Chief Officers including Technology, and Business Optimisation; Heads of Cyber Risk and Security, and Platform Engineering + others (10 total)
Large Loan Sub-Committee	Approval of loans or borrower exposure greater than or equal to \$7.5m	As required	Chief Officers including Lending, and Investment; Heads of Credit, Commercial Credit, and Fund Portfolio Management + others (nine total)
Special Servicing Sub-Committee	Overseeing the management of complex workouts for construction loans. As a sub- committee of the Audit & Risk Committee (ARC), it ensures senior management maintains visibility of the Construction and Development portfolio, emerging risks, and ensures that appropriate risk management measures are taken to maintain the health of the portfolio.	Monthly	Deputy Chief Risk & Assurance Officer; Chief Legal Counsel; Heads of Collections Systems and Data, Fund Portfolio Management, and Special Servicing; Director of Customer Assistance + others (9 total)

SQM Research believes the practice of constant communication and the broad-based inclusion of team members in decision-making is a vital ingredient to the success of the process. Interactive peer review and collaboration across a tightly knit group of experienced investors will likely make the best use of their combined intellectual property and shared history.



Staffing Changes

Turnover among senior employees in recent years is shown below. SQM Research believes this level of turnover is of no concern for an organisation of La Trobe's size.

Departures			
Date	Name	Responsibility	Reason for Departure
01-Sep-23	Richard Parry	Director of Finance	Resignation
28-Oct-22	Caterina Nesci	Director of ESG & International Partnerships	Resignation
31-May-22	Greg O'Neill	President & CEO	Retired
20-May-22	Troy Stratton	Deputy Chief Investment Officer	Resignation
17-Dec-21	Grant Earney	Director of Finance	Resignation
14-May-21	Fran Autolitano	Deputy Head of Credit	Resignation

Additions			
Date	Name	Position / Responsibility	Previous Position / Employer
8-Apr-24	Catherine Donatiello	Head of Product Support	-
26-Feb-24	David Tagg	Director – Head of Product	-
20-Nov-23	Ron Prasad	Head of Fund	-
28-Aug-23	Mark Aggarwal	Financial Controller - Fund	-
28-Aug-23	Amy Hallihan	Head of Fund Operations	-
16-Oct-23	Tim Hurford	Treasury Analyst	-
12-Sep-22	Trish Cavallo	Head of Transformation and Strategy	-
15-Jun-22	Tanya Hoshek	National Manager - Sales	-
19-Apr-21	Lilian Chin	Director of Client Partnerships	-
11-Jan-21	Slav Ilic	Head of Resi Operations	-

SQM Research observes that the levels of investment experience and company tenure are strong across the investment team. The size and nature of staff turnover are not an issue of concern, in SQM's view.

Remuneration and Incentives

La Trobe Financial Group aims to pay market-based compensation. Staff performance is assessed through a formal annual review and more frequent informal reviews. Criteria used to judge the performance of investment team members include considerations of distribution rates relative to the market, assets under management, and investor loyalty. The executive and business development teams are eligible for bonus payments, measured by, amongst other things, performance against key performance indicators set at an individual level.

SQM Research believes remuneration in the form of firm equity and client-focused performance bonuses act as strong incentives for optimising staff engagement, retention, and productivity. The intention (and SQM believes the effect) is to align staff performance with client and shareholder objectives. It focuses on the customers' needs and medium to long-term results.



PRODUCT FEATURES - FEES, REDEMPTION POLICY

Fees and Costs	Fund	Peer Avg
Management Fee % p.a.	1.80%	1.41%
Expense Recovery/Other Costs % p.a.	_	-
Performance Fee %	-	-
Total Cost Ratio TCR % p.a.	1.96%	1.50%
Buy Spread %*	0.00%	0.05%
Sell Spread %*	0.00%	0.05%

* This spread is the difference between the Fund's application price and withdrawal price and reflects transaction costs relating to the underlying assets.

** Peer average is based on data provided by SQM's data provider. SQM is not responsible for any errors or omissions.

Management Fee

The management fee includes GST and is net of any applicable Reduced Input Tax Credits (RITC). The Management Fee includes the Responsible Entity fees as well as the investment manager fees.

Performance Fee

The Fund does not charge a performance fee.

SQM Research observes that:

- The Fund management fee is 1.80% p.a., which is 39 basis points higher than the peer group average of 1.41% p.a.
- The Total Cost Ratio (TCR) is 1.96% p.a., which is 46 basis points higher than the peer group average of 1.50% p.a.



QUANTITATIVE ANALYSIS

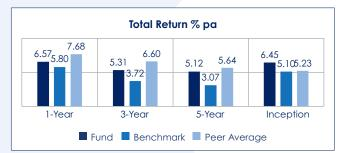
Risk/Return Data to 30 April 2024							
Total Return	1-Month	3-Month	6-Month	1-Year	3-Year	5-Year	Inception
Fund	0.56	1.68	3.36	6.57	5.31	5.12	6.45
Benchmark	0.48	1.44	2.93	5.80	3.72	3.07	5.10
Peer Average	0.42	1.90	4.45	7.68	6.60	5.64	5.23
Alpha	0.09	0.24	0.43	0.77	1.58	2.05	1.35
Metrics				1-Year	3-Year	5-Year	Inception
Menics				I-leal	J- Ieul	5- Teur	inception
Tracking Error (% p.a.) - Fund				0.06	0.25	0.26	0.31
Tracking Error (% p.a.) - Fund				0.06	0.25	0.26	0.31
Tracking Error (% p.a.) - Fund Tracking Error (% p.a.) - Peer Average				0.06	0.25	0.26 3.03	0.31 3.41

Distributions reinvested. Returns beyond one year are annualised. Return history starts Oct-2002 Benchmark: Bloomberg AusBond Bank Bill Index + 1.5%

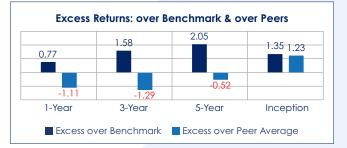
Quantitative Insight¹

Note: Unless otherwise stated, all return and risk data reported in this section are after-fees and for periods ending Apr-2024.

Returns



Excess Returns (Alpha)



The Fund has displayed strong performance across all periods compared with the benchmark and strong performance over longer periods, though weaker performance in recent years compared with peers.

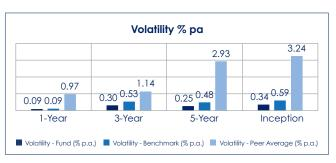
The Fund has met its performance objective to provide Investors with a reasonably stable and predictable income and to outperform the Bloomberg AusBond Bank Bill Index by 1.50% across the economic cycle. This includes through the heightened economic uncertainty of the COVID-19 period and a prolonged period of generally low interest rates during the 2010s.

The **return outcomes**, as described above, are above the PDS objective, and are consistent with SQM's expectations for the Fund relative to its fee level and volatility.

¹ Note: Sharpe and Information Ratios are not reliable comparison tools in periods where both the Fund and its peers/benchmark record a negative result



Risk



The Fund's <u>volatility</u> (annualised standard deviation of monthly returns) has tended to be lower than benchmark and peers reinforcing the point that the Fund appears to have met its performance objective to provide reasonably stable and predictable income.

The **risk outcomes**, as described above regarding volatility are in line with the PDS statements about risk, and SQM's expectations for this Fund.

As a general comment on the sector, the true overall risk level in mortgage funds is determined by a range of risks, including (but not limited to) default/capital loss, liquidity, concentration, and interest rate risk. Advisers/ Investors should read the PDS's 'Investment Risks' section to understand those risks.

SQM Research holds the view that the low volatility of returns often displayed by mortgage funds should not be interpreted as implying that these funds have a low level of risk. Low volatility of returns (in this sector) is an artificial construct caused by an absence of frequent mark-to-market valuation of a mortgage fund's assets and the accrual nature of these products.

Therefore, fund metrics such as volatility, tracking error, information ratio, and Sharpe ratio add little statistical value (within the mortgage funds sector).



The table below outlines limits on the Fund's asset allocation and other risk parameters:

Property Type	
Residential	30% - 80%
Commercial	0% - 40%
Industrial	0% - 30%
Retail	n/a
Development Finance	0% - 15%
Rural	0% - 15%
Vacant Land	0% - 10%
Cash	0% - 10%
Interest-bearing securities	n/a
State/Region	
NSW	0% - 50%
QLD	0% - 40%
VIC	0% - 50%
WA	0% - 20%
Other	0% - 10%
Loan Type	
Conforming	n/a
Non-conforming	n/a
Low-doc	n/a
Full-doc	n/a
First Mortgage	100%
Second Mortgage	0%
Loan Value	
Size for a single loan	Maximum 2.5% of FUM
LVR for a single loan	75%



GLOSSARY

A drawdown tracks the path of the Fund's accumulated NAV (with dividends reinvested). It is measured over the period of a peak-to-trough decline and the subsequent recovery back to that previous peak level. The total return over that entire period is, of course, zero. The metric of interest, the drawdown itself, is quoted as the percentage change between the peak and the trough over that period. Funds typically have multiple drawdowns of varying size and length over their lifetime. The table above shows how many drawdowns have occurred and their average peak-to-trough size.

Alpha

SQM defines **Alpha** as the excess return compared to the Benchmark and is calculated as

Alpha = Fund Return – Benchmark Return

A General Note on Distributions for Managed Funds

The Responsible Entity of a Managed Fund will provide for a regular schedule of distributions, such as monthly/ quarterly/semi-annual or annual. This is subject to the Fund having a sufficient distributable income. The official total distributable income available to pay to investors is determined for the period of that Fund's financial year. By distributing the net taxable income of the Fund to investors each year, a Fund itself should not be liable for tax on its net earnings.

If a Fund makes distributions more frequently than once over the financial year, those distributions will be based on estimates of the distributable income for that distribution period. The final total amount of distributable income available for passing on to investors can only be calculated after the close of the financial year, based on the Fund's taxable income for that year.

If the total distributions a Fund pays out exceed total taxable income for that particular financial year, the excess amount may be treated as a return of capital rather than income. This will possibly have tax implications for the investor.

Due to the considerations outlined above, there may be periods in which no distributions are made, or a Fund may make additional distributions.

A Fund's ability to distribute income is determined by the performance of the Fund and general market conditions. Accordingly, there is no guarantee that a Fund will make a distribution in any distribution period.

Total Cost Ratio (TCR)

Managed Investment Schemes: The TCR for Managed Investment Schemes, Exchange Traded Products, and Investment Bond funds is an addition of the Investment Management Fees and Costs (including admin fees), Performance Fee Costs, and the impact of dollar-based fees.

Superannuation funds: The TCR for Superannuation and Pension funds is an addition of the Investment Management Fees and Costs (including admin fees), Performance Fee Costs, Administration Fees and Costs, the impact of dollar-based fees and a deduction of Super OTC Derivative Costs.



Although all reasonable care has been taken to ensure that the information contained in this document is accurate, neither SQM Research nor its respective officers, advisers or agents makes any representation or warranty, express or implied as to the accuracy, completeness, currency or reliability of such information or any other information provided whether in writing or orally to any recipient or its officers, advisers or agents.

SQM Research and its respective officers, advisers, or agents do not accept:

- any responsibility arising in any way for any errors in or omissions from any information contained in this document or for any lack of accuracy, completeness, currency or reliability of any information made available to any recipient, its officers, advisers, or agents; or
- any liability for any direct or consequential loss, damage or injury suffered or incurred by the recipient, or any other person as a result of or arising out of that person placing any reliance on the information or its accuracy, completeness, currency or reliability.

This document contains statements which reflect current views and opinions of management and information which is current at the time of its release but which may relate to intended or anticipated future performance or activities. Such statements and financial information provided have been estimated only and are based on certain assumptions and management's analysis of the information available at the time this document was prepared and are subject to risk and uncertainties given their anticipatory nature. Actual results may differ materially from current indications due to the variety of factors.

Accordingly, nothing in the document is or should be relied upon as a promise or representation as to the future or any event or activity in the future and there is no representation, warranty or other assurance that any projections or estimations will be realised.

By accepting the opportunity to review this document the recipient of this information acknowledges that:

- it will conduct its own investigation and analysis regarding any information, representation or statement contained in this or any other written or oral information made available to it and will rely on its own inquiries and seek appropriate professional advice in deciding whether to further investigate the business, operations and assets of the business; and
- to the extent that this document includes forecasts, qualitative statements and associated commentary, including estimates in relation to future or anticipated performance, no representation is made that any forecast, statement or estimate will be achieved or is accurate, and it is acknowledged that actual future operations may vary significantly from the estimates and forecasts and accordingly, all recipients will make their own investigations and inquiries regarding all assumptions, uncertainties and contingencies which may effect the future operations of the business.

In providing this document, SQM Research reserves the right to amend, replace or withdraw the document at any time. SQM Research has no obligation to provide the recipient with any access to additional information or to release the results of or update any information or opinion contained in this document.

Reproduction

SQM Research assessment reviews cannot be reproduced without prior written permission from SQM Research. Each assessment review completed by SQM Research is held under copyright. Extracts may not be reproduced.

Requests to reproduce or use an SQM Research assessment review should be sent to **info@sqmresearch.com.au**

Disclosure

SQM Research has no involvement in this fund or any of the organisations contained in the product disclosure statement. This assessment does not constitute an investment recommendation. It is designed to provide investment advisers with a third party view of the quality of this fund, as an investment option. SQM Research charges a standard and fixed fee for the third party review. This fee has been paid under the normal commercial terms of SQM Research.

Analyst remuneration is not linked to the rating outcome. Where financial products are mentioned, the Analyst(s) may hold financial product(s) referred to in this document, but SQM Research considers such holding not to be sufficiently material to compromise the rating or advice. Analyst holdings may change during the life of the report. The Analyst(s) certify the views expressed in the report accurately reflects their professional opinion about the matters and financial product(s) to which the report refers.

Analyst's Disclosure

- A. SQM and the Analyst have no material interest in financial products that are the subject of this research report;
- SQM and the Analyst have not received any benefits from the subject of this report. SQM may receive reimbursement for travel costs;
- c. the Analyst has no relationship nor provides any services to the subject of this report and its related entities;
- D. the Analyst met with the management of the financial product that is the subject of this report and may have attended a site visit; and
- E. there are no other relationships with the subject of this report and its related entities.

SQM Research, under its Australian Financial Services Licence (Licence number 421913) operates under the provisions set down under ASIC Regulatory Guide 79.

Please note a Financial Services Guide and a <u>Conflicts of</u> <u>Interest policy</u> is available on our website. Subscribers to SQM Research receive access to the full range of fund research, ratings and fund updates.

This report has been prepared for financial advisers and wholesale clients only.



Address:

Level 16, 275 Alfred Street North Sydney, New South Wales, 2060

Contacts:

 Louis Christopher
 02 9220 4666

 Chetan Trehan
 02 9220 4607

 Paul Saliba
 02 9220 4606

Analyst: Michael Lindsay

Central Contacts:

Phone: 1800 766 651 Email: info@sqmresearch.com.au Web: www.sqmresearch.com.au